





# **WELCOME**

Welcome and thank you for accepting your offer to study with us at the University of Adelaide College.

We are so looking forward to welcoming you to this exciting new chapter of your life; this is your first step towards your undergraduate or postgraduate study at the University of Adelaide – a member of the prestigious Group of Eight universities, and consistently ranked in the top 1% of universities worldwide.

Our experienced Academic team at the College are working hard to prepare an interesting and engaging study program for you, presented by our experienced and highly qualified teachers. Our dedicated and friendly Student Services team are here to ensure you are supported throughout your time at the College and can assist you with program advice, information about campus events, transitioning to University, and your accommodation options.

We know that moving to a new city is exciting but can be challenging. That is why we have created our Welcome Guide to assist you with preparing to start at the College. We hope the checklists and information about the College and the city of Adelaide, is helpful in getting you ready to start this exciting journey with us!

On behalf of all our staff I extend a personal welcome to you from the University of Adelaide College.

It is a wonderful place to study and I am confident that you will enjoy your time here with us.

Stoker Site

**Siobhan Guy** National Campus Director





# **BEFORE YOU LEAVE**

Moving to a new country provides different challenges. We understand that you may have questions about preparing for your stay in Australia. There are some important things you need to know before you leave that will make for a better experience when you arrive.





# **Money matters**

The amount of money you bring with you is a personal decision. The estimated cost of living for students in Adelaide is approximately AUD \$21,000 per year. You must make sure you have enough funds to cover your bond/rent and moving in expenses for your accommodation on arrival. You should also have money to cover expenses such as temporary accommodation (if applicable), meals and transport (public transport, taxis). However, you should not carry large amounts of cash with you. Check studyinaustralia.gov.au for more information.



# Health

Make sure your immunisations are up to date before you leave. Have a dental check-up also as this may be less expensive in your own country.



# **Excess baggage**

We recommend you check with your travel agent or airline regarding excess baggage.



# Clothing

Students dress casually for classes. November to March are the warmest months and you will be comfortable in casual clothing such as light pants, shorts, skirts, shirts and jeans. June to August are the coldest months and you will be comfortable in clothing such as jeans, trousers, skirts, jumpers (sweaters/windcheaters/coat). A light waterproof jacket is also useful.

You should bring some nice clothes for going out to restaurants or nightclubs. Also bring clothing for sports and outdoor activities.



### **Electrical current**

Electrical goods, such as computers, may be less expensive to buy overseas than in Australia and can be brought with you. Appliances rated 220 – 240 volts generally perform satisfactorily with the mains power supply in Australia. To make sure that you are able to use all your electrical appliances bring a converter and an adaptor with you, or alternatively you can purchase an adaptor upon your arrival from travel stores or some supermarkets.



#### Resource

Please visit the University of Adelaide website to get more information regarding preparing to leave for Australia: international.adelaide.edu.au/preparing-to-arrive

We also recommend you visit the Australian Quarantine and Inspection Service (AQIS) website

www.agriculture.gov.au/travelling



# **CHECKLIST**

Use our checklist below to ensure that you do not forget anything and are well prepared for the exciting times ahead of you.

Book flight to Adelaide			
Arrange to be met on arrival/ airport pickup or transfer			
Arrange accommodation in Adelaide			
Passport and other documents Remember to bring your passport and any other form of personal identification you may need. For example your birth certificate and driving licence. Also bring certified copies of your qualifications.			
<b>Confirmation of Enrolment</b> Pack your acceptance letter and any College documentation in your hand luggage so that it is easy to access on arrival.			
<b>Student Visa</b> Ensure that your passport (with visa, if applicable) is stored in your hand luggage. You will need it when passing through immigration.			
Homestay/residential address details Remember to pack your homestay or residential address details in your hand luggage so they are easy to access on your arrival. You will need this information for the arrival card at immigration.			
Proof of Health and Travel Insurance You must bring proof of your travel insurance and health insurance with you and store this information in your hand luggage. Also keep a copy of each with your family at home in case you lose any documentation during your stay.			

#### AUD cash

Store a reasonable amount of cash (around AUD\$200 – \$300) on your body or in your hand luggage. Try to avoid counting or pulling out your money in busy public places.

# Appropriate clothing

Wear a number of layers of clothing on your flight in case the weather is hot upon arrival.

### College emergency number

If your flight to Adelaide is delayed, call Debbie Armstrong on +61 (0)400 807 815 so your airport pick-up can be re-arranged for you.

# Prescription medication

Bring medical history or prescriptions required for ongoing medication. Pack medication carefully in full packaging in case you are asked questions at customs on your departure from your home country or arrival in Australia.





# **WHEN YOU ARRIVE**

Arriving at the airport of a foreign country can be a little overwhelming. There's no need to feel shy about asking for help: most airport staff will be happy to help you.

#### **Ouarantine**

Australia has a unique environment that is free from many of the diseases and pests found elsewhere in the world.

If you are visiting Australia, you must be aware of Australian quarantine laws. It is extremely important that all items of an animal or plant nature are declared upon arrival in Australia.

- > On entering Australia you are required to complete an Incoming Passenger Card. You must read it carefully and complete the form truthfully.
- > The Incoming Passenger Card is a legal document and any false declaration can lead to prosecution resulting in a heavy fine, imprisonment, or both.
- > ALL animal and plant products, including food items, must be declared for inspection and in most cases will be returned.

# Airport pick-up

If you prefer the convenience, or if you are under 18 years of age when you start at the College, we will arrange an airport pick-up for a cost of AUD \$150.

To arrange an airport pick-up, contact your agent if they organised your enrolment for you or if you prefer, please contact:

Mrs. Debbie Armstrong debbie.armstrong@adelaide.edu.au M: +61 (0)400 807 815

Provide your full name, the program you are enrolled in, arrival date, flight number and time and we will send you the confirmation of your airport pick-up.

#### **Accommodation**

If you want to discuss accommodation options, the Student Services team will be happy to assist you with:

- > homestays
- > student residences
- > independent rentals

Students who stay in homestay not only have a great experience living in a family environment, but they will improve their English and get to learn more about Aussie culture in Adelaide, your new home.

Students under 18 will stay in a homestay until they turn 18. If you are over 18 years old, you can stay a minimum of 4 weeks until you find other accommodation. In both cases you must give your homestay 2 weeks' notice when you want to move out of a homestay.

#### **Bank account**

Students wishing to transfer money from overseas will need to:

- > Complete either a telegraphic transfer or bank draft
- > Know and include the BSB and account number for the account in which they wish to make a deposit
- > Check with the relevant bank as to how long the transfer will take. Bank drafts can take 6-8 weeks to process and there may be fees involved for both transactions.

When shopping, both EFTPOS (Electronic Funds Transfer at Point of Sale) and major credit cards are widely used in Australia. Student Services will be happy to assist you if you need help.

When choosing a bank or a credit union, find out if they have a branch or ATMs (Automatic Teller Machines) located near to where you live and/or study. Before you open an account, make sure you know your bank's account keeping fees and service charges. Every bank offers general savings accounts that allow you to bank online, deposit or withdraw money from an ATM and use EFTPOS.

# Opening a bank account

Students can open an Australian bank account from their home country. A number of Australian banks offer this service online. To open a bank account once you're in Australia, you will need to complete a 100-point identity check. To do this you will need to provide identification, such as your passport, student card, birth certificate, driver's licence, credit card, phone or electricity bill.





# Airport pick-up

If you are under 18 years of age when you start at the College, unless you are travelling with a parent or guardian, it is compulsory to arrange an airport pick-up with the College.



#### **Student accounts**

Most banks and credit unions offer student accounts with lower fees (and lower rates of interest). You will need to show the bank your student ID (or, if you are an international student, your CoE) when you open the account or very soon after. Make sure to ask if they have any limitations, such as maximum amounts on daily withdrawals.

### Some nearby banks

**ANZ** (13 13 14)

www.anz.com.au 112 Rundle Mall

**BankSA** (13 13 76)

www.banksa.com.au 11 Rundle Mall

**Bendigo Bank** (1300 236 344)

bendigobank.com.au 80 Grenfell Street, Adelaide

**Beyond Bank** (13 25 85)

beyondbank.com.au 100 Waymouth St, Adelaide

### Commonwealth Bank (13 22 21)

commbank.com.au 136 Rundle Mall

**HSBC** (1300 308 008)

hsbc.com.au

55 Grenfell Street, Adelaide

#### National Australia Bank (13 22 65)

nab.com.au

22-28 King William Street, Adelaide

**Westpac**  $(13\ 20\ 32)$ 

westpac.com.au

80 King William St, Adelaide

# **Mobile phones**

When you arrive in Australia, it is very important to contact your family in your home country to let them know you have arrived safely.

Here are some tips to remember when signing up for a new phone.

#### Tip 1 - Research

When setting up a SIM card in Australia you should first research different phone companies to find the provider that best suits your needs and budget.

#### **Tip 2 – Identity documents**

Make sure you take identification documents such as your passport, visa, bank account statements, ATM card, insurance card, utility bills in your name (such as water bills or electricity bills), credit cards, or a driver's licence. The mobile phone provider will give you a full list of acceptable forms of identification.

#### Tip 3 - Contract vs. pre-paid

SIM cards are available in two general forms in Australia: (1) pre-paid and (2) contract.

- 1. Pre-paid SIM cards require you to pay an upfront fee and register the SIM yourself. You then pay for extra credit when you need it. Credit can generally be purchased online, or at convenience stores, supermarkets and service (petrol) stations. Pre-paid SIM cards will most often be sold independent of phone handsets, meaning that you will need to either use your existing handset or buy a handset separately.
- 2. Contract SIM cards, as their name suggests, lock you into a contract with a phone provider for a certain period of time (usually 24 months). You will be required to pay a certain dollar amount every month, which gives you a set amount of data and call time. Breaking the contract will likely mean that you will need to pay out the rest of your contract as an early termination fee. Contract SIM cards are often packaged with a phone handset.

#### Tip 4 - Unlocking your phone

Be careful! If you are using the handset from your home country, you may need to first unlock your phone so that it can use an Australian SIM card. You will need to contact your mobile phone provider in your home country for instructions on how to do this.

#### Tip 5 - Dual-SIMs

Some mobile phones allow dual-SIMs, which means you can install one SIM card for local calls and one SIM card for international calls.

There are a number of mobile network providers including:

- > Optus www.optus.com.au
- > Telstra www.telstra.com.au/mobile-phones
- > Vodafone www.vodafone.com.au







# **YOUR FIRST DAY**

Your first day will help you become acquainted with the College and studying in Adelaide. Please remember to bring your passport and current Australian address.

# **Orientation**

We look forward to welcoming you to the College at orientation. Orientation will usually be face to face unless there are circumstances that prevent you from attending (e.g. there are travel bans in place restricting international flights, borders are closed, your visa hasn't arrived yet etc). When we can't see you in person, we will offer you online orientation so you can access all the information and service you need before class starts.

You will receive an email, around two weeks, prior to your orientation containing more details and the orientation schedule. This will be sent to the email address that you included on your College application. The first week of your College program will be your orientation. Please arrive at the College by 9am when you commence in person.

> Level 2, 132 Grenfell Street, Adelaide.

#### What will I do at orientation?

We will finalise your enrolment and help you get set up as a College student. There will be some important information sessions during the week that you are required to attend, as well as some tasks that you will need to complete, including:

- > Enrolment into course of study
- > Study skills
- > Purchase of textbooks
- > College and University services and facilities
- > Details of local transport
- > Student responsibilities
- > Australian Tax File Number
- > Overseas Student Health Cover
- > Student ID card
- > Campus tour
- > Living in Adelaide
- > Residential apartment accommodation
- > Virtual hub.

#### **Under 18 students**

Australian law considers international students under the age of 18 to be minors and as such the College takes special care of their welfare and development. Students who are minors must stay in their approved accommodation until they turn 18 years of age. Students having any concerns or queries must liaise with the Student Services Coordinator who will assist with their welfare and general support arrangements.

You will meet with a College staff member on a regular basis to check on your welfare status. The College takes our responsibility to minors very seriously and regular checks are made to ensure that your welfare and accommodation arrangements are satisfactory and that your studies are progressing well.

# What to expect?

Starting your studies in Australia may be a challenging experience. You may need time to adjust to new teaching styles and new expectations. Requirements of your studies will include:

- > Contributing to class discussions
- > Being an independent learner
- > Thinking creatively
- > Expressing your views and feelings
- > Asking questions
- > Planning and managing your time effectively
- > Completing all types of program assessment (i.e. essays/assignments/oral presentations).

#### **Study Adelaide**

Study Adelaide is the local organisation which supports international students studying in Adelaide. It provides useful information on studying, living, working and playing. You can sign up for student membership on the website: studyadelaide.com so that you can be informed of free events, competitions, and scholarships. Don't miss out on all the fun – sign up now.





#### What do I need to bring?

It is important that you bring your passport and details of your current Australian address – even if it is only temporary. This is required by immigration authorities. You will receive essential information during the orientation period and complete forms for our records.



# **CAMPUS FACILITIES**

Located in the city centre, our campus is a short walk from the University of Adelaide campus and close to Rundle Mall, the main shopping precinct and the heart of entertainment in Adelaide. Our campus provides a number of facilities for our students' benefit.

#### **Student Services**

You can meet with our Student Service team at any time to discuss any challenges or concerns that may arise. We can provide program and enrolment advice , study and career pathway guidance as well as additional support for under 18 students. If you are not sure who/where to ask, speak with us! We also regularly organise activities and social events so you can engage with your peers in the College community.

# What can Student Services do for you?

- > Connect you with academic support
- > Provide you with program and enrolment advice
- > Assist with degree choices and course selection
- > Provide welfare support for personal issues (including confidential counselling)
- > Help you manage your time and deal with study pressures
- > General study and motivation assistance
- > Connect you with legal assistance
- > Help with accommodation homestay, Urbanest, student residence, or independent rental
- > Support for students under the age of 18
- > Connect you with clubs, societies and peers to help you build your social networks

### **Learning support**

We have students from all over the world, and to ensure you have the best opportunity to reach your potential our on campus tuition assistance sessions are available for you. Ask your teacher for more details.

### **Making friends**

With the university campus less than five minutes walk away, our students are able to take advantage of the educational, recreational and social facilities on campus. Students can meet at Hub Central or UniBar.

#### **Social Club**

The College Social Club was established in 2012 to give students, past and present, the opportunity to work with other students

toward mutual goals. These goals include providing intellectual, cultural and social opportunities for international students to broaden their experience, enhance their social networks and provide support and guidance to other international students. Membership to the club is free and meetings are held monthly – or more regularly if planning an event. All students are welcome to join. It is an opportunity to meet other students and gain valuable experience in event planning, meeting management and fundraising. Join the College Social Club Facebook page (@uoacsocialclub), Instagram (uoac social club) or email leanne.taylor@adelaide.edu.au for more information.

#### **Computer access**

Computer suites and wireless internet are available to all College students. There are a number of computers available to use anytime at both the College and University campuses.

# The University of Adelaide facilities and clubs

#### Library

The Barr Smith Library is the main library of the University of Adelaide, located at the centre of the North Terrace campus. Our students have access to the library, its resources, systems and support services which include the University Librarian, research librarians, information literacy programs and membership and lending services\*. The library physically holds (print and microform) in excess of 2 million items which support the research strengths of the University and the electronic holdings include access to an estimated 25 million journal articles, covering more than 20,000 e-journal titles.

Find out more at www.adelaide.edu.au/library

\*lending services available to those studying Foundation Studies, Degree Transfer and Pre-Master's Programs only

# **Adelaide University Union**

The Adelaide University Union (AUU) is located at Level 4 of Union House and offers a variety of student services, special benefits,

and activities. Check the website to find out about current events and the many clubs and associations that you can join: auu.org.au.

#### The Blacks-Adelaide University Sport

Adelaide University Sport helps you to access an extensive range of sporting facilities and sporting clubs. Catering for everyone from elite athletes through to social players and gym enthusiasts, there are almost 40 sports to choose from. Go to theblacks.com.au to find the club that is right for you.

#### The Fitness Hub

The on-campus gymnasium, located on Level 5 of Union House, is affordable, accessible and the opening hours are ideal for students. As a College student you qualify for a student discount. Have a look at the facilities at: adelaide.edu.au/sports/the-fitness-hub





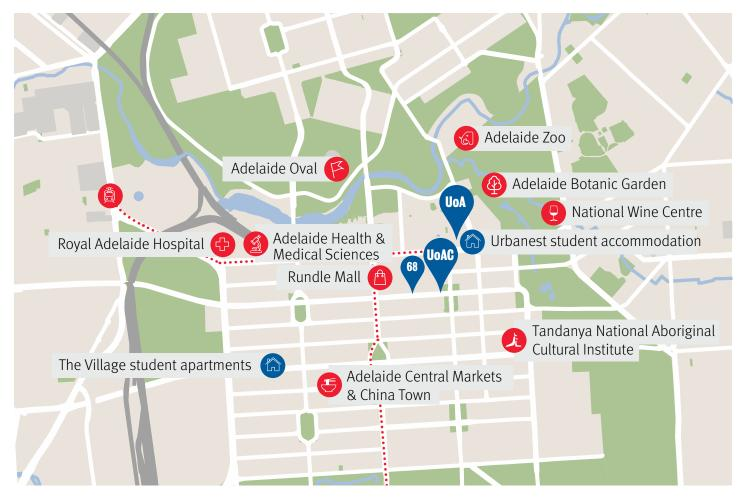
#### **Amenities**

- > Post Office
- > Bank ATM
- > Fitness Hub
- > Cafes
- > Convenience store



# **LOCAL INFORMATION**

Adelaide is a cosmopolitan coastal city with a high standard of living and easily accessible public transport options.



### **Discover Adelaide**

Adelaide is a relatively small city, but there is a lot to explore if you know where to look. There are many local conveniences located near the College and the University. If you don't know your way around yet, spend some time in and around the University getting familiar with the local attractions, eateries and hot spots. Here are just some of the places you may want to visit to get to know Adelaide a bit better:

- > North Terrace Art Gallery, museums and State Library
- > The East End Rundle Street area (cafes, dining, fashion)
- > Rundle Mall (shopping)
- > Central Market (food shopping and dining)
- > The West End Peel Street & Leigh Street area (dining, bars)

# **Adelaide Central Market**

The Adelaide Central Market is a great place to get good quality produce. They have great bargains towards the end of trading on Saturday afternoons (about 3pm)! The Central Market, as locals call it, is also adjacent to one of Adelaide's most popular eating districts: Gouger Street and Chinatown.

### **Exploring the city**

For more ideas about what's on in Adelaide, check out the following resources:

- > explore.cityofadelaide.com.au/whats-on
- > studyadelaide.com
- > welcomedinnerproject.org
- > randomactsofwelcome.org



# 5 minute walk

from the College campus to the University of Adelaide campus



#### **Public transport**

An excellent public transport system of buses, trains and trams connect the inner city with the suburbs of Adelaide.

#### Free city transport

Getting around Adelaide is easy if you use public transport. You can learn more about the Adelaide metro system at:

adelaidemetro.com.au.

You can use the free City Connector bus (99A/99C/98A/98C) and hop on and off as often as you like. The Adelaide tram is also free from South Terrace to the Entertainment Centre.

#### Step 1: Get yourself a Metrocard

Metrocards are rechargeable, multi-use passes, which you can buy at the Adelaide Railway Station, post offices, newsagencies, and the General Store on campus. Full-time students, including international students, are eligible for a concession tertiary fare. We will issue your student ID card at orientation; it's important you carry this card with you when you travel using a concession ticket.

#### Step 2: Plan your route

Check the timetables at the Adelaide Metro website or download a trip planning app on your mobile device. Click here for more information. adelaidemetro.com.au/Timetables2/Public-transport-app

#### Step 3: Catch a ride

When catching the bus you will usually enter using the front door, but for the tram and train, you can use any door to enter. Upon entering the vehicle, you need to validate your trip by tapping your card on the yellow validation machines found just inside the door.

#### Step 4: Stop!

Bus or tram: To request a stop, push the stop button before the bus or tram arrives at your stop. You can exit from any door. Make sure to leave enough time for the driver to stop. On the bus, don't forget to say 'Thank you' to the driver when you get off.

Train: The train will stop automatically at all stations listed on the timetable. You can exit from any door.

# **Cycling to campus**

Riding a bike to uni can save you hundreds of dollars in parking and fuel costs, it helps keep you healthy and it's often faster than taking public transport. Find the quickest, safest route at: maps.sa.gov.au/cycleinstead.

#### **Bicycles**

You can rent a free bicycle from the Adelaide City Council's Adelaide Free Bike service. Bikes can be hired from locations across the city, and come with a helmet (which you are required by law to wear).

For more information, see: bikesa.asn.au/bike-hire/adelaide-free-bikes/

#### **Cycling skills program**

Ecoversity, the University's sustainability engagement program, offers a range of free activities and bike gear to encourage students to ride to campus. The program includes bike maintenance from Treadly on Campus, South Australia Police (SAPOL) bike engraving (to help track down your bike if it gets stolen), cycle safety sessions and special events for cyclists, like Ride to Uni Day. Click here for more information about Ecoversity.

#### **End of trip facilities**

The facilities map provides the location of all showers, change rooms, lockers and under-cover bike racks on the North Terrace campus, along with water refill stations and bike maintenance poles. Most bathrooms are open on weekdays between 8:00am and 6:00pm.

Click here for cycling facilities.

#### Bike shed access and security

Secure bike sheds are available for short-term bicycle parking. To gain access to the sheds, complete the online application form or visit Ask Adelaide. Click here for more information about the bike sheds.

To protect your bike and reduce the likelihood of it getting stolen, use the following guidelines:

- > Lock your bike in a well-lit, welltravelled area
- > Use a D-Lock, rather than a chain or cable lock
- > Do not leave bicycles out overnight
- > Keep a copy of the bike's serial number to aid in identification and recovery in the event of theft.

# **Beach safety**

Australian beaches are unpredictable and have hidden dangers that you should be aware of. Take the time to learn how to have a safe and fun trip to the beach.

#### **Beach safety tips:**

Always swim between the red and yellow flags at beaches with patrolling lifeguards.

- > Never swim alone.
- > Read and obey the signs.
- > Don't swim directly after a meal.
- > Don't swim under the influence of alcohol or drugs.
- > Always check the depth of the water.
- > If you get into trouble in the water, stay calm. Signal for help by waving your arm and wait for assistance.
- > Learn how to spot a rip and keep clear of it.

Learn more at: beachsafe.org.au





# STUDENT HEALTH

If you or a friend are seriously ill and need an ambulance call 000. Stay calm and describe to the operator on the line what type of assistance you need (ambulance, fire or police) and your location.

You may be required to describe any symptoms. Explain as much as you can, do not worry if you are not confident with your English, say as much as you can, as clearly as you can.

#### **Medicines**

It should be noted that pharmaceutical products in Australia may be more expensive than in your home country. Medications such as antibiotics and antihistamines will require a doctor's prescription and may cost approximately AUD \$25 for a course. Some milder antihistamines may be bought overthe-counter and may cost around AUD \$15. A pain-relieving tablet such as paracetamol or aspirin may be purchased without prescription at supermarkets.

#### **Overseas Student Health Cover**

The Department of Home Affairs requires all international students to be covered by health insurance for the entire duration of their stay in Australia. This is arranged through the Overseas Student Health Cover (OSHC) scheme.

OSHC is insurance that provides cover for the costs for medical and hospital care which international students may need while in Australia. The University of Adelaide College's preferred provider is Bupa Australia.

#### This insurance covers:

- > Visits to a doctor (approximately 85% of the scheduled fee)
- > The total cost of hospital treatment provided that the treatment is in a public hospital and is provided by a hospital doctor
- > Other medical services such as pathology and radiology
- > Emergency ambulance transport.

# **Doctors**

If you are feeling sick or have a medical issue that is not an emergency, then a doctor – also called GP (General Practitioner) should be your first point of contact.

The closest GPs to the College are at Globe Medical Clinic, located at 21 Hindmarsh Square, Adelaide. Refer to the website for opening hours: globemedical.com.au and for appointments call 8232 7372.

You should take with you to your first appointment:

- > student ID Card
- > OSHC card
- > list of medications you are currently taking
- > list of vaccinations you may have received in the past.

### **After hours GP**

If it's after 6pm and you are feeling unwell, you can call a doctor to your home. Call 137425 (13SICK) or visit homedoctor.com.au.

#### **Bupa GPs**


If you are a Bupa member, you may wish to visit a GP within the Bupa Network as you will receive discounted rates.

To find a GP in your local area visit oshc. bupa.com.au/health-insurance/oshc.

# Is it an emergency?

If you require the opinion of a nurse as to whether you need to attend the doctor or hospital, call Health Direct Australia on 1800 022 222 to speak with a qualified nurse. An interpreter is available.

If you require emergency medical help or your life is in immediate danger then you should dial triple zero (000) immediately for an ambulance or go to the nearest Hospital Emergency Department. If you go to a Hospital Emergency Department and it's not a medical emergency you will have to wait a long time to see a doctor.





#### **Medical costs**

Medical costs are at the discretion of your local doctor or hospital.



#### This insurance does not cover:

- > Dental costs
- > Physiotherapy
- > Optical glasses, contact lenses
- > Medical expenses for any pre-existing medical condition that you had before you came to Australia, during the first 12 months of membership
- > Treatment covered by provisions for compensation and damages or accidents
- > Pre-screening in the first 12 months Please see a College Student Services staff member or your OSHC provider for more information.


#### **More information**

- > If you would like to renew or increase the length of your OSHC, please contact Bupa.
- > If you would like extra cover for items not covered e.g. dental, physiotherapy, optometry (glasses, contact lenses), you may wish to take out extras cover for an extra cost.
- > If you change your address while living in Australia you should notify Bupa within seven days.
- > If the doctor you visit does not accept your Bupa card, please pay the bill in full for your visit, and collect your receipt. Then take your receipt to any Bupa Australia branch where you can apply for a rebate.

If you have any questions visit the Bupa Australia website at oshc.bupa.com.au or call 1800 888 942 (24 hours) from within Australia.

The Adelaide Bupa branch is located at: Shop 24, Regent Arcade, Rundle Mall Adelaide SA 5000

If you have OSHC with a different insurance provider, you will need to contact your provider yourself, or ask your education agent.





# **LAWS & CUSTOMS**

You may find that laws are enforced differently in Australia than they are in your home country. You must obey this country's laws and respect its customs. It is important that you understand the laws, rules, and customs that you may encounter.

#### Laws

- > In Australia no one under the age of 18 may buy or drink alcohol. It is against the law to buy alcohol for someone you know is under the age of 18.
- > Driving under the influence of alcohol is a serious crime and police make regular random checks.
- > Buying, selling and using drugs is illegal.
- > We may disclose personal information about you in accordance with our Privacy Policy (available at www.college.adelaide. edu.au/legal), including to your education agent and the Australian government.

#### **Customs**

Customs are an accepted way of behaviour in a country. You need to know the customs of Australia to help you feel comfortable with people. Some important customs to know include:

- > Please and Thank you: It is very important to use these words when asking or receiving gifts or favours.
- > Women: Women in Australia are equal to men and should always be treated fairly. Men and women share equally in household work and childcare.
- > Queues: Always stand in line and wait your turn when buying tickets, in a bank, post office or waiting for a bus. Keep to the left when standing on escalators or when walking/cycling on public pathways.
- > Friendliness: Australian people talk to strangers in public areas. This is a great way to practise English, but caution should be taken. You should not give out your address and telephone number, or accept inappropriate invitations.
- > Workplace Etiquette: Australians use a firm handshake when meeting someone for the first time. In the workplace, as with many situations, Australians will address one another using only first names. Eye contact is very important in conversation.
- > Clothing: Clothing is an individual choice. Australian people dress for comfort, weather or social occasion.

# **Religion**

While some Australian customs are influenced by English traditions and the predominant religion, Christianity, Australia has a growing multicultural population with different religions and faiths.

There are places of worship for all religions and faiths in Adelaide, all accessible by public transport. You can get more information about local religious institutions from the College staff at reception.

# **Values in Australian society:**

- > Rights of the individual
- > Equality of individuals independent of gender, race, religion or personal preferences
- > Independence
- > Punctuality
- > Politeness.

#### **Smoking**

It is illegal to smoke in any public building in Australia, including toilets and fire stairs. If you wish to smoke, it is polite to be at least four metres away from building entrances, and you must put all cigarette butts in a bin. If you set off a fire alarm in the building by smoking, you will be liable for the costs, e.g. Metropolitan Fire Service call out fees. It is illegal for anyone under the age of 18 to purchase cigarettes in Australia. All drugs and alcohol are strictly prohibited in the College.





# Your responsibilities

As an overseas student on a student visa, you have responsibilities to:

- > Satisfy your Student Visa conditions
- > Maintain your Overseas Student Health Cover (OSHC) for the period of your stay
- > Meet the terms of the written agreement with the College
- > Inform the College if you change your address or phone number
- > Maintain satisfactory course progress
- > Maintain a minimum of 80% attendance during your course
- > If you are under 18, maintain your approved accommodation, support and general welfare arrangements.



# **Employment**

If you are on a student visa, the maximum that you are permitted to work is 40 hours per two-week period during the semester. However, we recommend you work for no more than 8 hours per week as it is extremely important that you do not let any work or job interfere with your studies.

Be aware that there are laws in Australia that employers must adhere to with respect to hiring you as an employee. These include worker safety, tax payments and certain leave entitlements. There are also equal opportunity laws that protect employees from discrimination based on race, religion, age, gender, marital status or sexual preference or disability. Additionally, most workplaces have strict harassment policies that all staff must adhere to.

You must be paid an award rate (a minimum rate dependent on your age, expertise and area of work). Visit safework.sa.gov.au to check your rights as an employee.

There are certain jobs that you are not legally permitted to do until you are 18 years of age, e.g. working in premises licensed to serve alcoholic beverages.

The University's Career Hub gives you access to resources and workshops on topics such as resumes, cover letters, interview skills and more. See careerhub.adelaide.edu.au

StudyAdelaide.com provide services to help you find part-time work in Adelaide.

The following websites may be helpful for information on resumes and job searching:

- > myfuture.edu.au
- > adelaide.edu.au/student/careers
- > seek.com.au

If you need further advice, please contact Student Services staff at 132 Grenfell Street.

For more information on your workplace rights, obligations, and pay rates, visit the Fair Work Ombudsman: fairwork.gov.au













# **SOUTH AUSTRALIAN PUBLIC HOLIDAYS**

Holiday	2021	2022	2023
New Year Holiday	1 Jan	3 Jan	2 Jan
Australia Day	26 Jan	26 Jan	26 Jan
March Public Holiday	8 Mar	14 Mar	13 Mar
Good Friday	2 Apr	15 Apr	7 Apr
Easter Monday	5 Apr	18 Apr	10 Apr
ANZAC Day	26 Apr	25 Apr	25 Apr
Queen's Birthday	14 Jun	13 Jun	12 Jun
Labour Day	4 Oct	3 Oct	2 Oct
Christmas Day Holiday	27 Dec	26 Dec	25 Dec
Proclamation Day Holiday	28 Dec	27 Dec	26 Dec

# **IMPORTANT INFORMATION**

The University of Adelaide College

132 Grenfell Street

Adelaide SA 5000 Australia

T: +61 (0)8 8313 3430

E: college@adelaide.edu.au

**Emergency Number** 

Emergency College Number: +61 (0)400 807 815

Police, Fire, Ambulance: 000





# **USEFUL WEBSITE LINKS**

Australian Quarantine & Inspection Service www.agriculture.gov.au/travelling

Australian Department of Foreign Affairs & Trade www.dfat.gov.au

Bureau of Meteorology www.bom.gov.au

Department of Home Affairs www.homeaffairs.gov.au

Council of International Students Australia (CISA) www.cisa.edu.au

About Adelaide www.adelaidecitycouncil.com www.southaustralia.com www.studyadelaide.com

Please like our Facebook page to receive the latest news, events and updates around the College.



facebook.com/ uniofadelaidecollege